2016 Year in Review

School Examination Results





Government of Bermuda Ministry of Education

October 24th 2016



BLUEPRINT FOR REFORM IN EDUCATION 2010 TO 2016



To provide:

- High-quality curriculum
- Effective delivery of curriculum
- Culturally relevant and engaging curriculum





IMPLEMENTATION OF SYSTEM INITIATIVES (AFTER 6 YEARS OF CAMBRIDGE CURRICULUM)

- Middle School Transformation Plan
- National Mathematics and National Literacy Strategies
- MTSS, a multi-tier system support framework for academic and behaviour support
- Priorities for Special Education and Inclusion
- Teaching and Learning framework for Preschool, P1 and P2 teachers

Putting Children Firs



SYSTEM IMPROVEMENT STATEMENTS (WHAT WE CONTINUE TO DO)



The following statements are drivers for the successful implementation of the system initiatives:

- Utilize a common framework for teaching mathematics and literacy
- Improve the quality of teaching at every classroom level
- Continuous application of the inquiry learning method
- Widespread use of teaching through problem solving and standards based instruction and assessments
- Establish a positive school climate and system support for student success



SYSTEM STANDARDS OF ACCOUNTABILITY (How we will execute)

School Improvement Plans for all Preschools, Primary and Middle Schools:

- Pre-approved by Department of Education
- Implemented by School Principal/Administrator
- Align with the system initiatives and improvement statements
- Execute over a 3-year period; September 2015 to June 2018

Schools will submit progress reports on improvements every February and October commencing 2016 to measure system success

Putting Children First

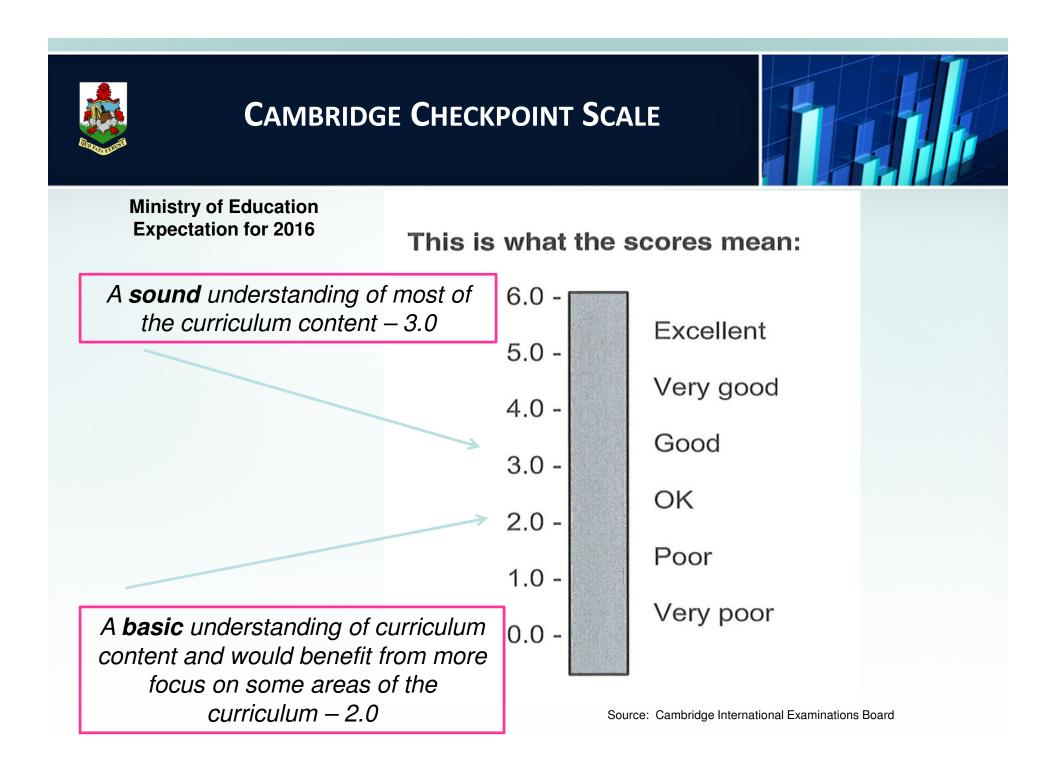


2015/16 EXTERNAL EXAM RESULTS (WHERE WE CURRENTLY ARE)

Three sets of exam results:

- 1. Cambridge Checkpoint P6
- 2. Cambridge Checkpoint M3
- 3. IGCSE/GCSE/AS/A Levels

Note: The IGCSE/GCSE/AS and A Level exams are administered by three different exam boards which are Cambridge, AQA and Edexcel.





PRIMARY SCHOOL LEVEL 6 RESULTS



Cambridge Primary 6 Checkpoint – Core Subjects

English

- 83% of students scored at level 2.0 & above
- 59% of students achieved 3.0 & above

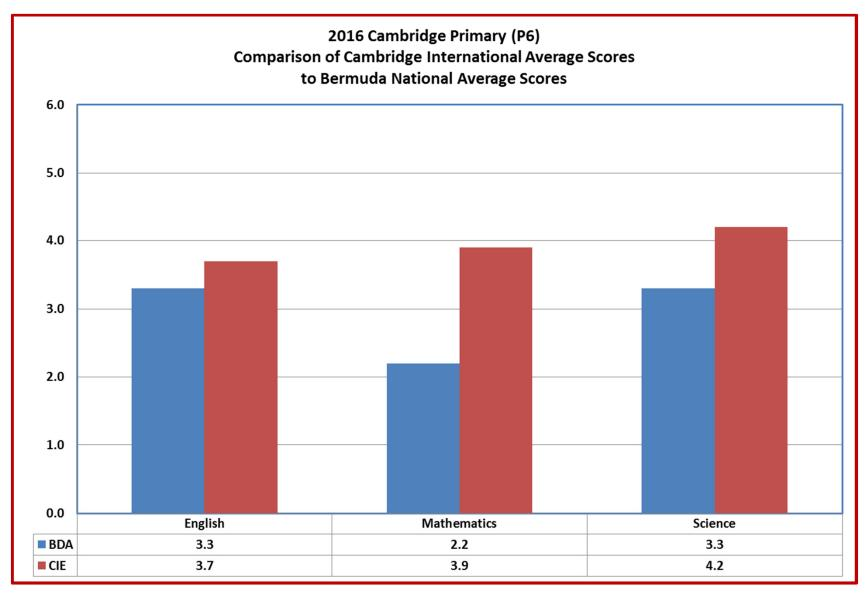
Mathematics

- 54% of students scored at level 2.0 & above
- 30% students achieved 3.0 & above

Science

- 86% of students scored at level 2.0 & above
- 61% of students achieved 3.0 & above







BERMUDA PUBLIC SCHOOL SYSTEM HIGHLIGHTS – MIDDLE LEVEL (M3)



Cambridge Middle 3 Checkpoint – Core Subjects

English

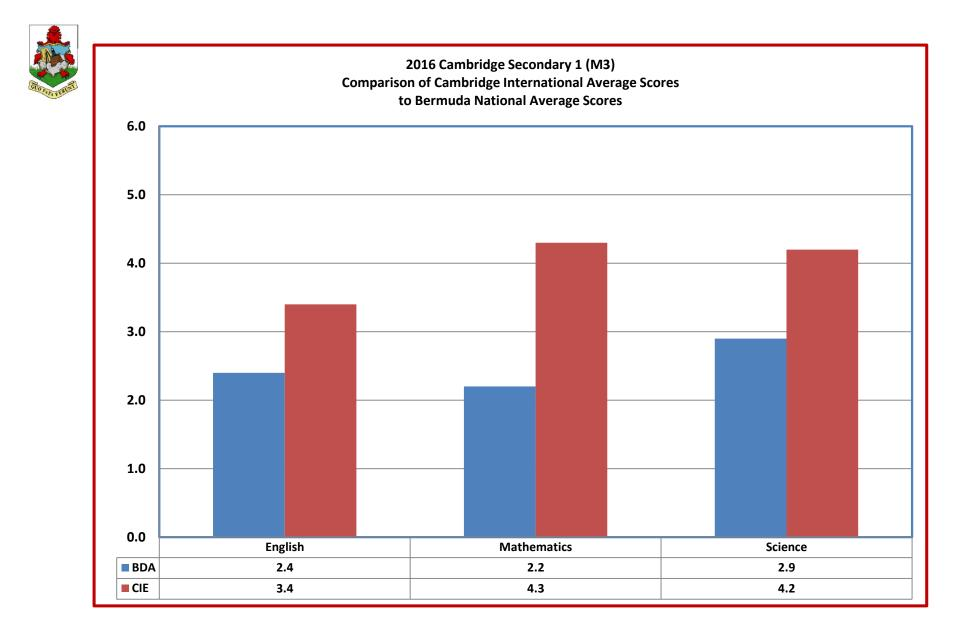
- 66% of students scored at level 2.0 & above
- 35% of students achieved 3.0 & above

Mathematics

- 49% of students scored at level 2.0 & above
- 29% students achieved 3.0 & above

Science

- 83% of students scored at level 2.0 & above
- 44% of students achieved 3.0 & above





BERMUDA PUBLIC SCHOOL SYSTEM HIGHLIGHTS – SENIOR LEVEL



All External Examinations (A/AS/IGCSE/GCSE)

- 1,310 exams taken by students
- 1,067 exams graded A*- G; an 89% pass rate;
- 402 exams graded A*- C; a 33% pass rate

Middle School (IGCSE)

- 68 exams sat by middle school students
- 49 exams graded A*- G; a 76% pass rate
- 36 exams graded A*- C; a 53% pass rate

2016 Year in Review

School Examination Results





Government of Bermuda Ministry of Education

October 24th 2016